

FEATURES

- 0...50 mbar to 0...1 bar and
 0...1 to 0...15 psi gage or differential
- High impedance bridge
- Surface mount miniature package
- Usable for wet/wet applications⁸
- · Sensortechnics PRO services

MEDIA COMPATIBILITY

All media compatible with

port 1:	- polyphtalamide
	- silver-filled silicone
	cilicon nitrido

- silicon nitride
- port 2: polyphtalamide - fluor-silicone

- silicon

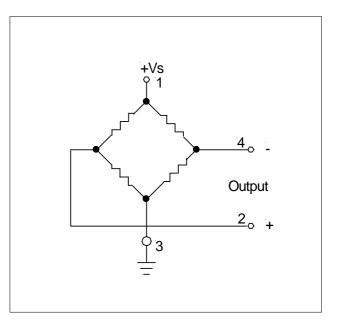


SPECIFICATIONS

Maximum ratings

Supply voltage	12 V
Temperature limits Storage Operating	-55 to +100°C -40 to +85°C
Lead temperature (10 sec. soldering)	260°C
Humidity limits	0100 %RH
Vibration (0 to 2000 Hz) (qualification tested)	20 g sine
Mechanical shock (qualification tested)	50 g

ELECTRICAL CONNECTION





PRESSURE SENSOR CHARACTERISTICS

 $(V_s = 10.0 \pm 0.01 \text{ V}, t_{amb} = 25 \text{ °C})$

Part number	Operating processo	Proof pressure ¹	Full-scale span ²		
Part number	Operating pressure	Proof pressure	Min.	Тур.	Max.
RQUM050D	050 mbar	1.4 bar	21 mV	33 mV	44 mV
RQUM100D	0100 mbar	1.4 bar	43 mV	65 mV	87 mV
RQUM250D	0250 mbar	1.4 bar	61 mV	83 mV	105 mV
RQUB001D	01 bar	3 bar	159 mV	218 mV	276 mV
RQUP001D	01 psi	20 psi	30 mV	45 mV	60 mV
RQUP005D	05 psi	20 psi	85 mV	115 mV	145 mV
RQUP015D	015 psi	45 psi	165 mV	225 mV	285 mV

PERFORMANCE CHARACTERISTICS

 $(V_s = 10.0 \pm 0.01 \text{ V}, t_{amb} = 25 \text{ °C})$

Characteristics		Min.	Тур.	Max.	Unit
Zero pressure offset		-20		+20	mV
Temperature effects (0 to 50°C) ⁴	Offset		±2.0		IIIV
	Span		-2000		nnm/°C
Temperature effects on bridge impedance ⁴			+2200		ppm/°C
Non-linearity (BSL) ³			±0.25		
Repeatability and hysteresis⁵			±0.15		% span
Long term stability ⁷			±0.5		
Input impedance		4.0	5.0	6.0	- kΩ
Output impedance		4.0	5.0	6.0	K22
Response time ⁶				1.0	ms

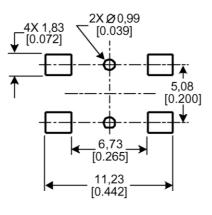
Specification notes:

- 1. The maximum specified pressure which may be applied to the sensor without causing a permanent change in the output characteristics.
- 2. Span is the algebraic difference between the output voltage at full-scale pressure and the output at zero pressure. Span is ratiometric to the supply voltage.
- 3. Non-linearity refers to the Best Straight Line fit, measured for offset pressure, full scale pressure and 1/2 full scale pressure.
- 4. Error band of the offset voltage, span or bridge impedance in the specified temperature range, relative to the 25°C reading.
- Repeatability, the deviation in output readings for successive application of any given input pressure (all other conditions remaining constant). Hysteresis, the error defined by the deviation in output signal obtained when a specific pressure point is approached first with increasing pressure, then with decreasing pressure or vice versa (all other conditions remaining constant).
 Response time for 0 to full-scale pressure step change, readings taken at 10 % and 90 % of full-scale pressure.
- Response time for 0 to full-scale pressure step change, reading.
 Long term stability of offset and span over a period over one year.
- The sensors might be used on both ports for media compatible with the components specified under "Media Compatibility".

E / 11705 / A

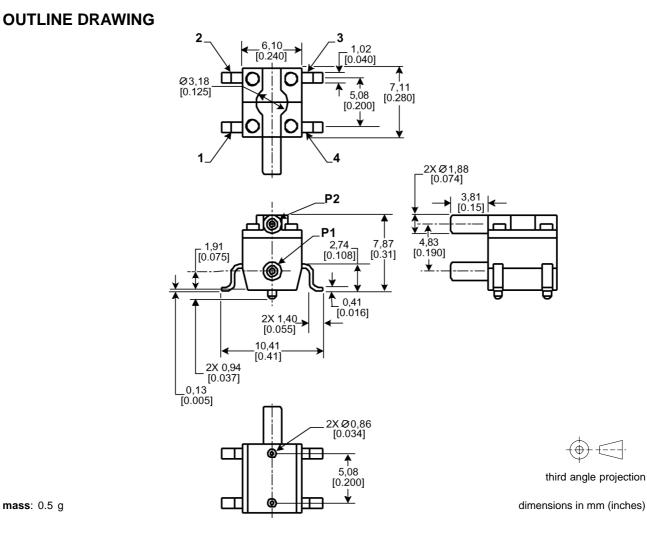
SENSOR IECHNICS

dimensions in mm (inches)





mass: 0.5 g



RQU Series **Basic pressure sensors**

3/4



ORDERING INFORMATION - AVAILABLE LISTINGS

Note: Preferred listings are highlighted in grey

Pressure range	Gage/differential pressure		
50 mbar	RQUM050D		
100 mbar	RQUM100D		
250 mbar	RQUM250D		
1 bar	RQUB001D		
1 psi	RQUP001D		
5 psi	RQUP005D		
15 psi	RQUP015D		

Sensortechnics PRO services:

- · Extended guarantee period of 2 years
- Improved performance characteristics
- · Custom product modifications and adaptations even for small quantities
- Advanced logistics models for supply inventory and short delivery times
- · Technical support through application engineers on the phone or at your site
- Fastest possible technical response for design and QA engineers
- ... plus other services on request

Sensortechnics reserves the right to make changes to any products herein. Sensortechnics does not assume any liability arising out of the application or use of any product or circuit described herein, neither does it convey any license under its patent rights nor the rights of others.

E / 11705 / A

4/4